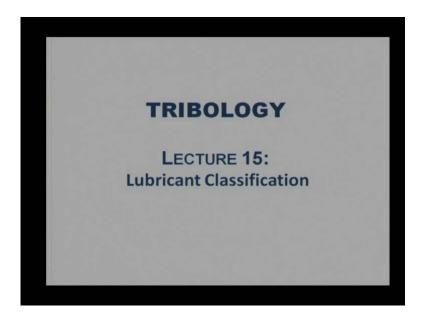
Video Course on Tribology Prof. Dr Harish Hirani Department of Mechanical Engineering Indian institute of Technology, Delhi

> Lecture No. # 15 Lubrication Classification

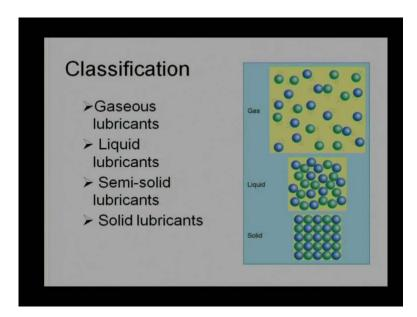
(Refer Slide Time: 00:31)



Welcome to fifteenth Lecture of video course on tribology topic of today's lecture is lubricant classification. In previous lecture we studied hydrodynamic lubrication and figure out that viscosity is one of the important parameter for lubrication but, it is not necessary for all kind of lubricants. Viscosity is very important for liquid lubricants their other kind of lubricants which we are going to exploit today that is what the topic name is lubricant classification. Very common sense says that lubricant can be classified based on their molecules structure strength between molecule attractions or we say the overall attraction forced between the molecules.

We know very well in gasses state, molecules are distant or not very attach to each other. However in liquid case, attraction force is more they come closure or we say the particle density is more. In case of the solid, particle density is maximum compare to liquid and compare to the gasses. So, based on this molecular structure this kind of molecular structure; we can divide lubricant in gasses lubricant, liquid lubricant and solid lubricant. In addition to that, we have one more classification what we call as semi lubricant or semi solid lubricants if they have state in between liquid and solid, they have probability but, they show initial some resistance. That is why; we say lubricant can be classified as a gas lubricant; as a liquid lubricants; semi solid lubricants and solid lubricants.

(Refer Slide Time: 01:22)



Every lubricant as its own characteristics, they prefer in different situations may be gasses lubricant which has a very low viscosity, lot of gap between the molecular between the molecules. That will give very, very low resistance against the flow in that case coefficient of friction will be very low but, because of the molecular structure they are not able to sustain much low that means they can be used only for this kind of lubricant can be used for very, very low load applications. A solid lubricant they can strict they can sustain very huge amount of the load; they will not be getting quizzed out. So, they have more application when the load is very high. In the extreme cases of the load and extreme cases of the speed they need to choose proper lubricant. Before that, let us see what is the importance of the lubrication it has been realized one way, another way lubricant are the important. We have one table, it says that wear control hand book has been picked up from the wear control hand book reference is been defined or given on this table. It says that comparison between hydrodynamic lubrication and it quizzed from lubrication will pay exploring what is the quiz from lubrication and unlubricated.

Unlubricate does not mean that, is not lubricated there is a possibility of a natural oxides on the surface but, we emphasizing that we are not doing anything intentionally, no lubricant intentionally as been supplied or applied on interface.

So, when we compare wear rate between the unlubricated in case and solid lubricated. In case what we get almost difference of one hundred, if I say wear rate is 100 units for unlubricated case. We may reduce this lubricated wear with solid lubricant to the 1 percent of that the huge difference. We say that component life can be increase by 100 times by properly choosing solid lubricant does not mean that all solid lubricant will be very good with every interface, there is a need of comparability between the solid lubricant and metal on which, we been applied or polymers or ceramics on at which interface they have being applied. Similarly, when we compare boundary lubrication and Elastohydrodynamic lubrication; what we find, there is huge difference boundary lubrication, if I assume the 100 x or 100 units we are going to get a much lesser wear rate may be say $0.1 \times \text{or} 0.1$ percent of the boundary lubricant.

What is huge difference here on some what we are talking about the boundary lubricant we are talking the solid lubricant; they both have same almost same film thickness at the interface. Solid lubricant they are very strict attach properly to the surface boundary lubricants they required carrier fluid to flow. But detachment and attachment will be continuous process, well in case of solid lubricant many times if once at the detach from the surface it will be difficult to again attach that. That is why; wear rate may be initially moderate or low if solid lubricant is removed from the surface wear rate will be increase and one average wear rate with solid lubricant will be higher compare to the boundary lubricant of course, which we have learned the physics of this mechanisms so we can use solid lubricant as a boundary lubricant we can use carrier fluid with solid lubricant.

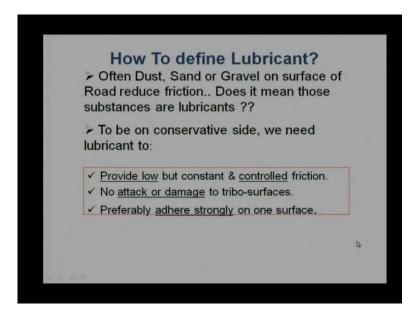
(Refer Slide Time: 03:21)

Table 7.2 Typical values of wear coefficient K for lubricated sliding wear (from Peterson M B and Winer W O (Eds.), Wear Control Handbook, ASME, 1980, pp. 413-473).		
Type of lubrication	K	n
Hydrodynamic and squeeze film Elastohydrodynamic Boundary Solid lubricants Unlubricated (severe wear)		

And that is one of the most commonly use one of the solid lubricant as a molybdenum disulfide it has been mixed with lubricant; it has been mixed with greases so that grease and on the liquid lubricant they act as a carrier fluid and wherever it is required solid lubricant or lubricant film is required, solid lubricant or molybdenum disulfide is occupied or occupied that is space. Now, before starting the coulomb lubricant classification is important to understand, how to define liquid lubricant or solid lubricant or any kind of lubricant. The question comes, how to define lubricant many times when we drive a car on the semi road you find car is sleeping coefficient of friction is very low. So, that is should be advantage to us, I can say the sign is acting as a lubricant. Som time maybe in the surface is uneven we get most low because of that less range of contact, lesser friction. We can say that in this case gravels are also acting as a lubricant but, that is not case when we talk about the tribology when we understand the physics and understand the science of lubrication. You say, lubricant can be differing defined based on the properties. You say, that lubricant needs to provide low but, constant and controllable friction its running like sometime is the lubricant is providing 0.1 coefficient of friction Sometime 0.5 0.6 uncontrollable coefficient of friction it should not happen and most common only happen with the sand or gravels they do not have any control coefficient of friction coefficient of friction continuously changes it is a lower than solid role but, uncontrolled we do not have much control on that coefficient of friction. we say that, from that angle gravel assigned cannot be cal as lubricant in addition to that we have requirement it should not attack the tribo surface attack in the sense majorly maybe with nominal or very low level is fine but, it majorly which is visible that should not happen or substance which is going to attack the surface severally or which can be easily quantified.

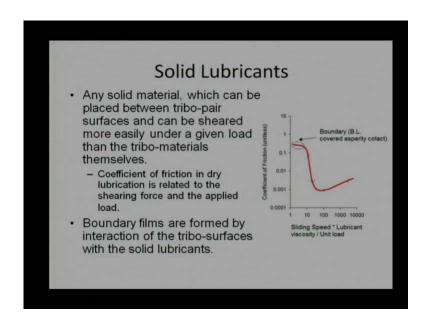
Then in that case that will not be acting as a lubricant so first thing is that you should provide controllable coefficient of friction second thing is that you should not damaged the surface and finally, it should not be again and again provided of there is a possibility of some lack of the lubricant any movement, temporally. So, we require stickiness to the surface also instead of happen at the movement there we are unable to supply lubricant and then system fix in that situation that lubricant should be having some adhesiveness with the surface.

(Refer Slide Time: 07:11)



So, lubricant can be defined based on this it should provide low coefficient of friction and controllable coefficient of friction; second it should not be damage the surface and ;third preferably it should attach the surface or attach to the surface. Now, we defined the ;we classify the solid lubricant as a solid lubricant, semi solid lubricant, liquid lubricant and gasses lubricant all this are the very big groups will not be covering everything in detail but, to some extent will learn the classification. So, remaining of this lecture will be understanding classification of the solid lubricants. See, solid lubricant they are basically materials which a having solid state and they show low coefficient of friction or low shear a strength. So, we can say the solid lubricant any solid material which can be placed between tribopair surfaces and can be shear more easily. Under a given load condition, then tribo material then served that means; third substance in use between the two materials or tribo-pair and it should be easily sheared. Now, if I go back to our original Steinbeck curve we defined there boundary lubrication is it interesting to note that solid lubrication also can be defined the similar state. It follows more or less dry lubrication loss only there is a magnitude is decreased. You say that, coefficient of friction in solid lubricant can be related to shear force and applied load. The coulomb law can be used for this kind of lubricants because they are act they, are dry they are not liquefied they do not have flow possibilities to major extent and that is why; we can define using coulomb's law or based on even Arc hard equation we can define a wear rate.

(Refer Slide Time: 10:23)



Now, we say that boundary films have formed by interactional tribo surface with a solid lubricant. In the presence of the solid lubricant and they will be some mechanical rubbing because of the tribology is defined based on mechanical rubbing. There is a possibility of a film of solid lubricant getting transferred to the materials in contact. Ban large that is a mechanism, where it works before a starting solid lubricant we want to explore what are the advantages and disadvantages when we should recommend solid lubricants. First point comes its more effective than fluid lubricant, fluid may be liquid lubricant, gasses lubricants and grease also has probability, so I can defined the grease also the fluid so all three gasses liquid and solid so liquid gasses and semi solid. Solid lubricants are better than that those lubricant are more effective than those lubricants particularly in the high load conditions. Whenever, the load is very high lubricant will try to get its quizzed out from the interface and if there is a solid lubricant what as a more bounding strength with a surface will remain in contact. They will be more effective compare to liquid lubricant, compare to gasses lubricant, compare to semi solid lubricant.

Second point second advantage is mentioned over here is a high resistant to deterioration they do not get deteriorated, they do not get easily oxides in a storage or common a space they have relatively high temperature stability. Unless vacuum is been created where that they degaussed they will try to vaporize. In addition to that, there is a third advantage is been mentioned that it is highly stable or the solid lubricants are highly stable even though at high temperature condition because they have high molecular attraction their structure is more stable they can sustain more temperature come back to liquid lubricant compare to gasses lubricant. I can say the gasses lubricant because gasses lubricants have a much better properties at the high temperature.

They have a more molecular randomness and then they try to give more viscosity so the high temperature case gasses lubricants are preferable but, solid lubricants are stable they do not change they molecules structure very easily at a moderate temperature. They are stable against radiation they have lesser chemical activities, that is why they are they can be use reactive environments. We talk about the nuclear cases solid lubricant at the preferable.

(Refer Slide Time: 13:26)

Advantages	Disadvantages
More effective than fluid lubricants	Poor self-healing properties. A
at <u>high loads (high pressure)</u> .	broken solid film tends to <u>shorter</u>
High <u>resistance to deterioration</u> in	the useful life of the lubricant.
storage.	Poor heat dissipation. This
Highly <u>stable</u> in extreme	condition is especially true with
temperature, radiation, and	polymers due to their low thermal
reactive environments.	conductivities.
Permit equipment to be <u>lighter and</u>	Higher coefficient of friction and
<u>simpler</u> .	wear than liquid lubricated
Superior cleanliness	bearings.

This fourth advantage is really very, very, very big advantage as a main motive to promote solid lubricants. You say solid lubricant permit equipment to be lighter and simpler. Let's taken example of liquid lubricant: liquid lubricant need to pumped, see they require pump; they require pipe lines; they require sealing's; they require some brigs to tie, overall system will turn out to be complex many number of components are going to be involved and there is a possibility of the leakage also. That is why the last advantage is been mentioned they have cleanliness solid lubricant can maintain the cleanliness they will not be leakage of the liquid lubricant so they are better than liquid lubricant from that angle even better than semi solid lubricant like greases. They do not require many equipments once they have been coated on the surface for certain duration. Of course, there life is not infinity they get coated on the surface for some stability time. It say anything like that once you coat the solid lubricant apply a solid lubricant use a solid lubricant block it will loss for the forever.

Have a finite life however in liquid lubricant we can say liquid lubricant without any additives. Additive which is not going to get depleted they can show a give infinite line which is also very hypothetical case. We have longer life than solid lubricant but, not infinite life. Now, coming to the disadvantages when we should not recommend solid lubricant that is one of the important things is that they do not have self healing properties. Any lubricant, we do not have self healing properties when as been distorted from the surface detach from the surface solid lubricant cannot go back and healed that

defect. So wear rate will in change there will be transition that is why; that we say that in those situation wherever the more precision is required with more reliability is required either we should use a solid lubricant with carrier fluids are some mechanism should be there the self a some healing divide is been utilized with solid lubricant. This is says that, a broken solid from 10 to shorten the useful life of lubricant if we are designed solid lubricant for the 1000 hours and quite possibly it shows only 10 hours, 12hours, 15 hours. Another meet to disadvantage, about solid lubricant is their thermal conductivity and heat dissipation capabilities they work only with a conduction there is no convection. radiation is highly coming to the picture and conduction also with the we do not have any carrier fluid we do not have any cooling agent and nearby or passing through and then divides then heat dissipation will be difficult.

Whatever heat generated will be accumulated the surface and inversely increase the temperature but, if there is a cooling devices available, cooling fluids are available which can cool surface then this kind of a solid lubricant can be recommended but, if there is a no availability of cooling agent or cooling devices then, we should not recommend reason being that solid lubricant already show high coefficient of friction compare to liquid lubricant coefficient of friction so heat generation will be more at the solid lubricant interface compare to liquid in interface and that case if in addition to that there is a no provision to carry away the heat and applied load is very high relatively speed is very high then we should not recommend a solid lubricant.

Last disadvantage is been mentioned over here is at high coefficient of friction and high wear rate. Now, wear rate is a 1 of the subject to think in this case we say the wear rate of the solid lubricant itself can be counted at the wear rate. Some time people say that wear rate of the material which come in interface, here the coating as been applied or solid lubricant is being applied if it wears out then it going to give condition as unlubricate condition. Wear rate will increase so first wear rate of the solid lubricant and subsequent the wear rate of the metal which are at interface or it will be high and of course, a coefficient of friction will be high because they have high bounding strength with interface and they do not show or do not give very low coefficient of friction, low shear strength because of the solid structure or a solid state, they will have a higher shear strength compare to the liquid interface or liquid state.

Then a showing starting a solid lubricant, now we say that one way to applied a solid lubricant or pass a solid lubricant or supply solid lubricant and interface is simply rushing component with solid lubricant or rubbing come component with solid inter solid lubricant. Just to elaborate, what I am trying to convey I am showing a two diagrams or two photographs. This photographs both the photographs are the same eccentric cam and this eccentric cam has been coated been rubbed with molybdenum disulfide powder. Molybdenum disulfide powder, somewhere in lesser than 1 micron size when we rubbed it we have find really a good semi surface of the cam. When we operate this cam at the may be say be 60 rpm and where lab experiments after 3 hours operation we find that come molybdenum disulfide as been removed from the surface. We can see the warn of the surface over here this warn out surface clearly shows at there is no molybdenum disulfide it been remolybdenum disulfide as been removed from the surface.

(Refer Slide Time: 21:21)




So, that is a major disadvantage we use operation we have apply molybdenum disulfide and has been removed. So, easiest way is that use some sort of carrier fluid with molybdenum disulfide. Carrier fluid will a continuous media to supply a molybdenum disulfide at the interface and high load condition they relative condition, they will keep depositing this kind of the coating and surface may be say that coating when we applied and then removed applied and then removed it will lightly like boundary lubricants. Wear rate overall wear rate will be lower case that is why we say the molybdenum disulfide can be mixed with liquid lubricant can be mixed with greases they show up better performance. However the problem comes to the filtration, if filter is a very low rating or we say that beta rating is very low in that case.

And molybdenum disulfide also will get filter that means in that case we need to choose a proper filter. Now, there are two important requirements which need to be wearing there from a solid lubricant we say that it should be able to support the applied load. It should not tear away it should not happen that the structure of solid lubricant to get started. Many times we have this kind of we did number of experiment; we found graphite happens to be getting distorted in the structure. Sometime it is effective, sometime it is not effective under load high load condition they should not be any significant distortion that is why it is mentioned over here deformation or loss in its strength. they should not have creep behavior.

Most of the polymers have the creep behavior, if you applied stress may be say 20 or a 25 mega Pascal they will show a good performance. Initially, with the time the performance will be deteriorates, because of the creep behavior they start flowing they will show the different properties. So, as for as possible they should not lose strength if ma solid lubricants are losing strength then we should not use those lubricants for that kind of loads. We should use those lubricants at the low slightly lower load or load which can show without creep behavior and; second thing is that we need to choose coefficient solid lubricant as per the desirable coefficient of friction. Few solid lubricants, shows the coefficients of friction 0.0 5; few solid lubricant show the coefficient of friction 0.1; since solid lubricant 0.2; few solid lubricant 0.3.

(Refer Slide Time: 23:53)




So, depends on the condition depends on what kind of coefficient of friction is decided. We should use coefficient of friction nothing and similarly, we should use rate of wear which is acceptably low. It should not happen that we are designing component for the very high line and we are choosing solid lubricant possibility of wear and that will reduce wear that is will increase clearness. That may reduce overall service life or operating life of the component. Now, I mentioned over one way to give or apply a solid lubricant on material of, which are coming in contact like cam.

But this is another way we use solid lubricant as a bounded coating that means they have some sort of binding agents with those binding agent, we try to apply a solid lubricant there are number of binding agent what we call we can classified according to their structure. We say the organic binders and inorganic binders. Organic bind is generally have temperature limit, they are particular resins and which are having sticky behavior, they loss their behavior at the temperature more than 300 degrees centigrade. that is why; this kind of coating or this kind of solid lubricant coating should be use when the tem operating temperature or we say the maximum temperature is lesser than 300 degree centigrade. How was at the high temperature, they will start liquefying will start flowing and the solid lubricant will not be strict, that will not remaining effective.

But with the operating temperature is lesser than 300 centigrade then we can use resins based binders and we can apply we can strict solid lubricant to the component with their desire. Similarly, we have inorganic binders here the metal component metal composition comes into picture some time use ceramics also. We use mixture of the all they remain stable at the high temperature, the temperature can be even reach up to 650 degree centigrade this is quite huge and the most of the tribo interfaces and they are effective this kind of binders or effective to the 650 degree centigrade. Of course, the research keep is a is always a on and may people make resin binders which are operating can be operate 350 degree centigrade, 400 degree centigrade but, still that is research from research point of view not from the commercial point of view what is mean mentioned here is more common which is available in market.

Now, when we have this kind of binders mix pigments or what we say that solid lubricant as a pigment and that the binding agent. So, that can be applied or on the surface by spring having some velocity. You impinged at the some velocity which will make undeleted surface and again deposit the solid lubricant on the surface. See, another word is that if they have chemical some potential and in that case the dipping will also help however this also possibility that we can brush it and mechanically in during solid lubricant mix with component is run and mechanical condition brushing condition from the couple of hours may be 3 hours 5 hours and all component will get coated this molybdenum disulfide is also deposit role interface by using this kind of coating, this kind of metals. You say that spraying, is one of the common technique it can be thermal spray or it can be used the velocity guns is spray is very commonly use technique while dipping is a less expensive when we do not have extensive number of component so you are trying to use initially to more experiment they can use a dipping.

(Refer Slide Time: 25:58)



Only think that solid lubricant need to be mix properly with fluid. Now, few notes of few conclusions based on what we have mention in this can be say that to apply solid lubricant as a coating form, we require good surface preparation. Some irregularity on the surface will help us to easy deposing a depositing the solid lubricant on the surface so that is why; most often we use a ambry paper to rub the surface make slightly irregular surface and then apply solid lubricant on the surface. Surface preparation is important.

Now utility of the ambry paper rubbing can be serial number wise one is giving slightly rough surface another thing is that is removing the contaminations from surface. We know if there is a contamination on the surface then adhesiveness between the solid lubricant and parallel material will not be that much, because the contaminations generally have a low shear a strength and then adhesive that bounding will be reduced. It will remove, if you rub with ambry paper is going to remove the contamination to some extent and of course, if we keep again after rubbing a number of hours again oxide layer will be formed you will not effective that means rubbing as well as immediately after that deposition of the solid lubricant will help.

Sometime, we use temperature coating like we are talking about the resins based or we are talking about the binders to be mixed with pigment. Naturally, cooling or particularly curing is important in the acid, those situation it can be air-cured that allow temperature to fall as for the environment or other one is a control film as when we call heat-cured

coating heat-cured coatings means we control to regulate the may be say 500 degree centigrade. For some temperature or 5 for some hours then 300 for some hours, so that it gives very stable coating on the surface but. We can say the heat-curing coating can be last long compare to the air-cured coating and of course, they air-cured coating will be better than no curing surface if we apply coating on the surface and immediately use it will not be that much stable but, if it is cure properly than it will be having more and more stability. Now, we can classify solid lubricants based on their molecules structure you say that easiest one is polymer we have lesser chemical reactivity but, they have low melting temperature, than we have some metals in solid form. We using the word solid metal solid because, we know very well the metal also can be used a liquid lubricant as a liquid lubricant. When the melting with operating temperature is very high and then metal really flows so we do not ,we do not we want we do not want to mix this together we say in this case we are particularly using metal in solid form .Finally, come to the cermets. Cermets are generally mixture of ceramics and metals. Metals are used at the binders for ceramic material and we know that ceramic material have very high temperature, high melting temperature and this kind of composition can be use for the high temperature applications.

We have found number of applications or I think we have seen number of application of the solid lubricant it may be number of bushes, you see the washing machine you see the any mix juicer mixture we find a this kind of bushings polymer bushings they act as solid lubricant indium. We do that duel purposes they support the shaft rotating shaft and they support they also use as a lubricant there, both the sources together. We assume also as a separated in the rolling element bearings. Rolling element bearings we have inner ring and outer ring and then the separate along with rolling elements we if we do not use separate whatever happen all the rolling element will can club together at one place and then will show high load carrying capacity the 180 degree and remaining 18 degree it will not show any load carrying capacity. So, we required proper control load carrying capacity and control friction that is why; we use cages or separate term that is why we are writing here that is it can be use or this kind of solid lubricant can be used with cages. it can be polymer base complete one or it can be some sort of a brass mage but, with solid lubricant applied a solid lubricant coating applied on that heard about electrical brushes generally they are carbon based or graphite based or carbon graphite mixture they use others one block lubricant I am just showing one example, which we have done in our laboratory is a is a carbon is graphite seal rate.

Now, what is the disadvantage of this kind of rings: advantage the number the huge number they this seal is used to stop the steam leakages steam. Itself is a high temperature fluid or we are talking of about the rotated stream is 120 degree, 130 degree, 150 degree centigrade. So, we required seal which also get self lubricated when we talk about the self lubricated naturally the question comes whether they have solid lubricant along with other composition. May be in this case, it is a mix with the antimony carbon graphite mix with the antimony carbon, graphite renews as a solid lubricant, where the antimony has been used as to increase the connectivity to increase a impact résistance. But problem with this kind of seal rings or this kind of block solid lubricant is that if there is a wear we can see wear marks on that if there is a wear then the intent function will not be fulfilled then is they start losing the intent function and that will turn out to be a failure .

(Refer Slide Time: 32:31)



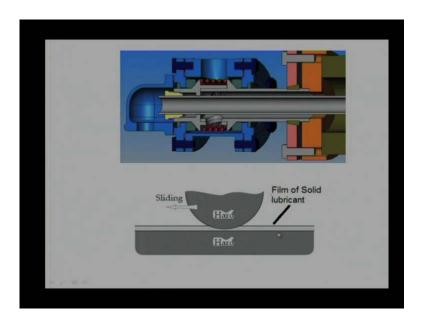
So, we need to use some other mechanism so there is a self healing property comes in this kind of block lubricant also this is the not coated is a complete one block and one way is that you push with its springs so wherever there is a wear and getting push with helical spring again regain its position. Even though wear out thickness is a decreasing but, is a coming back to the same position. This is a what a one diagram shows the seal ring this is a what we call as a rotary joint completely on it you can see the steam goes in and try to push this kind of stainless steel shafts there is one is stationary joint and other rotating joint and this are the seal rings. This is a radial kind of seal ring and this is another seal ring which I showed in a previous slide this is sealing which we are talking about the wear out occur happens. And if there is a leakage of the steam then there is a loss of the fluid or required fluid that we required to stop it. Now, if there is a seal ring have a is getting wear warn out or there is a wear on the seal ring there is a spring over here which pushes the shaft against, that if the thickness of the seal ring is reduced because of we are already use pre comprise test spray it will adjust position of the seal ring.

So, that means if we are using a solid lubricant as a one block they should be some arrangement which gives a self healing property to the solid lubricant. How was it will be failure how was if we do not use this kind of the spring and use a seal ring may be say after couple of hours. Seal ring will wear out and then intent function will not be fulfilled and leakage will start. So, within couple of hours we need to remove the seal ring and we need to replace with new word, which will be very tedious opening and closing this kind of assemble itself take a number of hours.

So, if operating life of the seal ring is only few hours ,then we does not have a any meaning we should not be utilizing the this kind of seal ring that is why we use this kind of adjustment device which gives overall favorable research to us. Another mechanism is that use a see solid lubricant as a thin film coating on the surface. Now, when we say thin film coating it as an advantages, first thing is that it will not wear out very easily it has been observed with decrease in a thickness there bonding strength increases significantly. It will not be sheared out very easily can sustain much higher load. It can sustain high fatigue load also with a thin film.

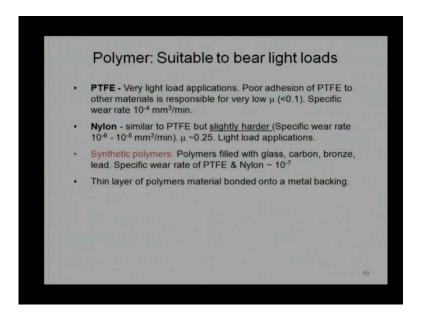
So, depends on the our applications we can use this kind of coating but, only problem even the this is that, if there is a wear out then intent function will be lost and will be we need to be very accurate or we need to be able to estimate properly. When the wear will occur and before that we should be ready to replace this kind of a component. So, there is a one mechanism to use this kind of coating of course.

(Refer Slide Time: 36:57)



We can use carrier fluid very when we are relying on this kind of coating, can use carrier fluid on that along with the solid lubricant. Now, one of the major groups of the solid lubricant is a polymer. We say that the polymers are suitable to bear the light loads if you applied a load with high magnitude load, then they have a coefficient of friction.

(Refer Slide Time: 40:18)



But, we know the coefficient of friction into normal load will give the friction and that is the friction force is very high rate of heat generation will be high rate of heat generation is high and they have poor dissipation. Heat dissipation and thermal connectivity is very low then, they will not be able to dissipate the heat. Then will heat accumulation which will increase the temperature of the this components and if the temperature increases then there is a possibility of plastic flow of this kind of polymers which will loss intent function or it will cause loss of intent function. That is why; we say polymer should be used for the light load applications only but, sometime we use polymers as a binding agent fine.

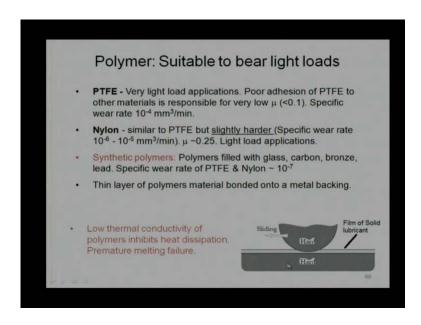
PTFE is one of the well known concept is being utilized in number of distensile cells by due-com or say dew point company which is the new well known company for the PTFE du point which give the name as a Teflon you say that PTFE they do not use the word that PTFE they use Teflon coating and I remember we have done Teflon coating on the car also, give a nice appearance we know that the extra environment will not impose much load on the surface and that it as a shinny surface glassy surface so that kind of coatings are all we required.

But, major thing is a they have poor adhesion to the metals that is why they cannot be easier you need to rubbed at hard are apply more mechanical force to transfer polymers or PTFE from the block to the surface where we want to coated they show generally low coefficient of friction that is because of the they have a spherical molecules and this spherical molecular structure is a very advantages because they have easy gliding on the surface as for they have low shear interface a shear strength or they make interface with low shear strength however they have high wear rate they specific wear rate is 10 is to minus 4 and units are also mentioned earlier is a mm cube permanent when we want to reduce wear rate often we choose a nylon. Nylon is one of the most commonly used component, most of the times where nylon bush are used or wherever a required a slightly high hardness slightly, higher life compare to this kind of wear rate. We say the lesser wear rate it is required then we can use nylon also easily available in an open market. However, the only disadvantage of the nylon in place of the PTFE is high coefficient of friction.

The coefficient of friction is 0.25 that means we loss almost 2.5 times energy compare to the again. We are using the word they need to be utilize only for a suitable for the light load applications the specific wear rate is lower by 10 to 100 times compare to PTFE. however, PTFE as major advantage of the coefficient of friction and we do not want to lose it that is why many times we use synthetic polymers PTFE is mixed with some other

polymers to heated the low coefficient of friction and high life of low wear rate so both low wear rate and low coefficient of friction by synthesizing by hybridizing with other polymers or other components that is why we saying that polymers if it is mixed or PTFE is mixed with glass carbon or glass fibers they have they increase the strength when they increase a strength wear rate goes down and it has been observed the wear rate 10 out to be only 10 is to minus 7 of course, specially wear rate is to 10 is to minus 7 compare to 10 is to minus 4 almost 1000 times increase in life when we are using a synthetic polymers this is mention over here if we do not want to go ahead with low strength of the polymers we should use a some sort of metal base when polymers are which a PTFE or Teflon they are applied on a as a thin layer on the metal surface this strength goes phenomenally high the strength is a almost equal to the metals. If they are very thin they applied the thin coating the few micron coating on the surface they show very low coefficient of friction they show very high strength we get win-win situation and this has been already shown in a previous line. This figure if we apply polymers, if I assume this is the metal and this is the polymer they give very high one because their strength is increased they can sustain more load whatever load is applied they will deform to some extent and deformation possibilities are lesser because this is not complete bulk polymers.

(Refer Slide Time: 45:53)




In the bulk polymer, then deformation will be **Nemours** but, is a thin coating at the polymers and the back with a support. The support provides a reduces the defalcation

and then this kind of coating can survive. However, if there still there is a one problem in even though the strength is increasing but, thermal connectivity is not increasing that is why if we use a metal which as a very high thermal connectivity. In that situation, will get win-win situation or in the we will get both favorable cases high thermal connectivity overall of this cam made structure high strength and low friction that is a win-win situation.

Now see the structures of PTFE are which call is as ploy tetra fluoro ethylene you can see they are all balls. We know the ball will roll easily and that is why they show very low interface strength, if the free surface as a this kind of structure and they under compression they deform that is why if the coefficient of friction will increase with increase in a load. When they do not follow coulomb's law completely but, to a light load application yes they follow. As, I this slide clearly indicates that is the this name was given by du point that the Teflon they do not use word PTFE they use Teflon that is name given at the trade name given by this company. However in this slide, also we are trying to show what the strength of PTFE is and what are the weaknesses of the PTFE? Say PTFE does not react easily with number of substances so they have more chemical stability they remain in same position, same structure for longer time without reacting without changing their structure they change the structure under the load condition under the high temperature but, not in chemical environment.

And it has been mentioned that, they have more in attendances this is basically the athletic and all hydrogen bonds were replaced by the flouring. So, that gives very high chemical appear chemical stability to the component they have low surface energy that is why they show low coefficient of friction, they have low shear the strength of the interface. And of course, there is a low velocity is a permitted low wear rate is also there one of the interesting, one of the major advantage of a Teflon or PTFE is a nontoxic behavior can be mixed with fluid and it will not harm to the body. That is the reason why the most of the utensils are coated with Teflon they do not spoil the food they goes show the low coefficient of friction so we can cook food with much lesser oil compare to what oil is required without Teflon coating. And they can become use in number of pharmaceutical compare pharmaceutical applications this is this major advantage of the PTFE. However they are some weaknesses say it is soft so wear rate will be high and to reduce the wear rate.

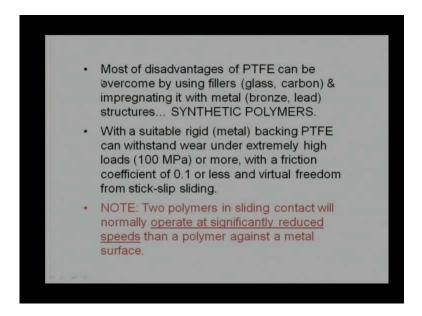
(Refer Slide Time: 46:59)



We need to do something with PTFE they have poor creep resistance there is another reason why we use PTFE with metal base or we use with some support they are poor they have poor creep resistance if they are use in a bulk but, few molecular thick layer are been 0.5 mm thick layer will not show that bad creep resistance creep behavior. Thermal connectivity is a low that is why again we required hybridization with polymers, other fibers or metals which will increase a thermal connectivity. Now, this is a final bad thing about PTFE we say the vacuum is a detrimental they start vaporizing, they start degassing the component that is why they are not effective at particularly when they are use in vacuum situation that is why; we cannot use this kind of solid lubricant in a extreme gasses.

Now, as I mentioned in previous slide most of the disadvantage of PTFE see advantages are very favorable but, there are disadvantages and we need to do something after learning word PTFE can do. Most of the disadvantages of PTFE can be overcome by using fillers to increase the strength by impregnating it with metals to increase thermal conductivity and we can since say that by synthesizing this polymers and it has been also mentioned over here that by with suitable rigid backing PTFE can withstand or reduce the wear rate. It can withstand high temperature load or high load that is stress level can be even a 100 mega Pascal. But maintaining a still low coefficient of friction when coefficient of friction is consistent but we are talking with static coefficient of friction and kinetic coefficient of friction there almost same when we are using PTFE that is major advantage of PTFE.

(Refer Slide Time: 51:11)



So, if I talk about the liquid lubricants without sliding without relative velocity coefficient of friction will be high. That is means static coefficient of friction maybe as high as 0.25 and dynamic condition when the sliding is started and hydrodynamic film is completely made coefficient of friction reduces to 0.001, huge difference between 0.25 and .0 0 1 that I am sure is going to give stick way phenomena, unless we support hydrodynamic action with some other action. In case of PTFE they show the same static coefficient of friction almost a same kinetic coefficient of friction there is no variation that is why we say that it is almost free jump from stick phenomena that is why PTFE can be utilized because as I say PTFE alone cannot be utilized we need to be mixed with some fillers need some support at the.

So, that thermal connectivity is increased and sustainability of the to resist the compressive force increases. Now the finally, it is coming as when two polymers in sliding contact should not be utilized if I using one polymer I should use other metal reason being when we are using polymers with interface at the metal or in ceramic polymer will get dispositive at the surface itself will make thin layer, so if I use two bulk polymers does not have much use I use one metal and one bulk polymer then it will have better results that is why this note comes is a two polymers in sliding contact when

normally operate at significantly lesser speed, than a polymer against metal surface one is metal as a high thermal conductivity and high sliding is speed means high friction heat; high heat means required high dissipation which in case of metal has but, otherwise it will happen. So, we say that kind of polymers will be recommended then we have low speed condition that is sliding is speed is very low then we can use two polymers may they turn out to be cheaper they may be nontoxic and can be utilized easily but, sliding speed is higher than we required by polymers may be say the few meter per second. In that case is a one polymer should be utilized with other metal surface but, sliding speed is almost negligible than we can utilize with two polymers together will continue with classification of solid lubricant in our next lecture thanks for your attention thank you.